## **Mental Addition**

### Using place value

Count in 1s

e.g. 45 + 1

Count in 10s

e.g. 45 + 10 without counting on in 1s

34	35	36
44		46
54	55	56

Year 1

Add 10 to any given 2-digit number

### Countingon

Count on in 1s e.g. 8 + 3 as 8, 9, 10, 11



Add, putting the larger number first Count on in 10s

e.g. 45 + 20 as 45, 55, 65

### Using place value

Know 1 more or 10 more than any number

e.g. 1 more than 67

e.g. 10 more than 85

Partitioning

e.g. 55 + 37 as 50 + 30 and 5 + 7, then finally combine the two

totals: 80 + 12



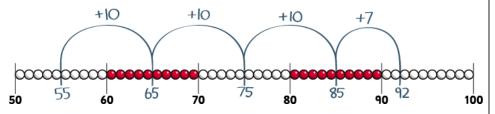
### **Counting on**

Add 10 and multiples of 10 to a given 1- or 2-digit number

e.g. 76 + 20 as 76, 86, 96 or in one hop: 76 + 20 = 96

Add two 2-digit numbers by counting on in 10s, then in 1s

e.g. 55 + 37 as 55 + 30 (85) + 7 = 92



Add near multiples of 10

e.g. 46 + 19

e.g. 63 + 21

## Mental Addition

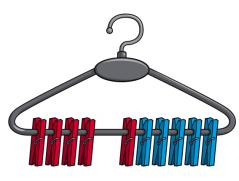
### **Using number facts**

'Story' of 4, 5, 6, 7, 8 and 9

e.g. 
$$7 = 7 + 0$$
,  $6 + 1$ ,  $5 + 2$ ,  $4 + 3$ 

Number bonds to 10

e.g. 5 + 5, 6 + 4, 7 + 3, 8 + 2, 9 + 1, 10 + 0



Year 1

4 + 6 = 10

Use patterns based on known facts when adding e.g. 4 + 3 = 7 so we know 24 + 3, 44 + 3, 74 + 3

### Year 2

### **Using number facts**

Know pairs of numbers which make the numbers up to and including 12

e.g. 
$$8 = 4 + 4$$
,  $3 + 5$ ,  $2 + 6$ ,  $1 + 7$ ,  $0 + 8$ 

e.g. 
$$10 = 5 + 5$$
,  $4 + 6$ ,  $3 + 7$ ,  $2 + 8$ ,  $1 + 9$ ,  $0 + 10$ 

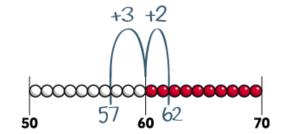
Use patterns based on known facts when adding

e.g. 
$$6 + 3 = 9$$
, so we know  $36 + 3 = 39$ ,  $66 + 3 = 69$ ,  $56 + 3 = 59$ 



Bridging 10

e.g. 
$$57 + 5 = 57 + 3 (60) + 2 = 62$$



Add three or more 1-digit numbers, spotting bonds to 10 or doubles

e.g. 
$$3 + 5 + 3 = 6 + 5 = 11$$

e.g. 
$$8 + 2 + 4 = 10 + 4 = 14$$

## Mental Subtraction

### Using place value

Count back in 1s

e.g. Know 53 - 1

Count back in 10s

e.g. Know 53 - 10 without counting back in 1s

32	33	34
42	43	44
<b>52</b> /	<b>53</b>	54

Year 1

### **Taking away**

Count back in 1s

e.g. 11 - 3 as 11, 10, 9, 8

e.g. 14 - 3 as 14, 13, 12, 11



Count back in 10s

e.g. 53 - 20 as 53, 43, 33

### Using place value

Know 1 less or 10 less than any number

e.g. 1 less than 74

e.g. 10 less than 82

Partitioning

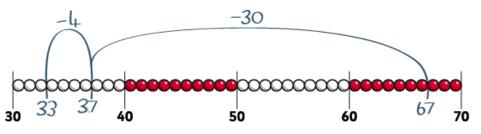
e.g. 55 - 32 as 50 - 30 and 5 - 2 and combine the answers: 20 + 3

### **Taking away**

Subtract 10 and multiples of 10

e.g. 76 - 20 as 76, 66, 56 or in one hop: 76 - 20 = 56

Subtract two 2-digit numbers by counting back in 10s, then in 1s e.g. 67 - 34 as 67 subtract 30 (37) then count back 4 (33)



Subtract near multiples of 10

e.g. 74 – 21

e.g. 57 - 19

# Mental Subtraction

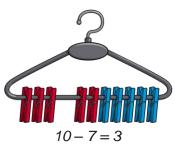
### **Using number facts**

'Story' of 4, 5, 6, 7, 8 and 9

e.g. 'Story' of 7 is 
$$7 - 1 = 6$$
,  $7 - 2 = 5$ ,  $7 - 3 = 4$ 

Number bonds to 10

e.g. 
$$10 - 1 = 9$$
,  $10 - 2 = 8$ ,  $10 - 3 = 7$ 



Year 1

Subtract using patterns of known facts

e.g. 
$$7 - 3 = 4$$
 so we know  $27 - 3 = 24$ ,  $47 - 3 = 44$ ,  $77 - 3 = 74$ 


### **Using number facts**

Know pairs of numbers which make the numbers up to and including 12 and derive related subtraction facts

e.g. 
$$10-6=4$$
,  $8-3=5$ ,  $5-2=3$ 

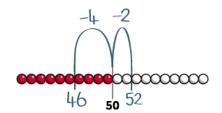
Subtract using patterns of known facts

e.g. 
$$9 - 3 = 6$$
, so we know  $39 - 3 = 36$ ,  $69 - 3 = 66$ ,  $89 - 3 = 86$ 



Bridging 10

e.g. 
$$52 - 6$$
 as  $52 - 2$   $(50) - 4 = 46$ 



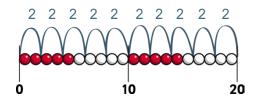
### **Counting up**

Find a difference between two numbers on a line where the numbers are close together

# Mental Multiplication

### **Counting in steps ('clever' counting)**

Count in 2s



Year 1

### Count in 10s

	1	2	3	4	5	6	7	8	9	<b>#10</b> \$
	11	12	13	14	15	16	17	18	19	20
:	21	22	23	24	25	26	27	28	29	30
;	31	32	33	34	35	36	37	38	39	40
4	41	42	43	44	45	46	47	48	49	50
,	51	52	53	54	55	56	57	58	59	60
(	61	62	63	64	65	66	67	68	69	70
	71	72	73	74	75	76	77	78	79	80
{	81	82	83	84	85	86	87	88	89	90
(	91	92	93	94	95	96	97	98	99	100

### Counting in steps ('clever' counting)

Count in 2s, 5s and 10s





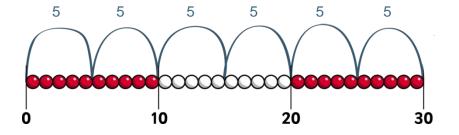


Year 2







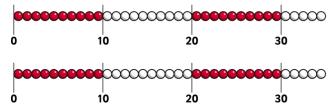


Begin to count in 3s

### **Doubling and halving**

Begin to know doubles of multiples of 5 to 100

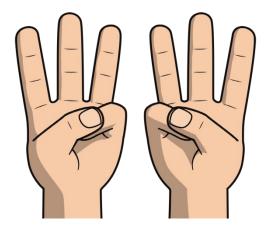
e.g. double 35 is 70



Begin to double 2-digit numbers less than 50 with 1s digits of 1, 2, 3, 4 or 5  $\,$ 

### Doubling and halving

Find doubles to double 5 using fingers e.g. *double 3* 



Year 1


### **Grouping**

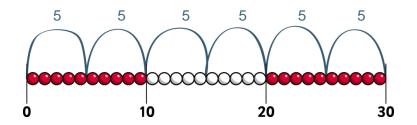
Use arrays to find answers to multiplication and relate to 'clever' counting

Year 2

e.g. 3 x 4 as three lots of four things

e.g. 6 x 5 as six steps in the 5s count as well as six lots of five



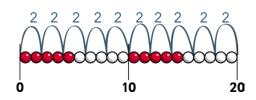


Understand that 5 x 3 can be worked out as three 5s or five 3s

### Year 1 Year 2 **Grouping Using number facts** Begin to use visual and concrete arrays and sets of objects to find the answers to 'three lots of four' or 'two lots of five' Know doubles to double 20 e.g. double 7 is 14 e.g. three lots of four Mental Multiplication Start learning x2, x5, x10 tables, relating these to 'clever' counting in 2s, 5s, and 10s e.g. $5 \times 10 = 50$ , and five steps in the 10s count = 10, 20, 30, 40, 50

### **Counting in steps ('clever' counting)**

Count in 2s



Year 1

Count in 10s

1	2	3	4	5	6	7	8	q ?	
П	12	13	14	15	16	17	18	19	20
21	22	23	24	25	26	27	28	29	30
31	32	33	34	35	36	37	38	39	40
41	42	43	44	45	46	47	48	49	50
51	52	53	54	55	56	57	58	59	60
61	62	63	64	65	66	67	68	69	70
71	72	73	74	75	76	77	78	79	80
81	82	83	84	85	86	87	88	89	90
qı	92	93	94	95	96	97	98	qq	100

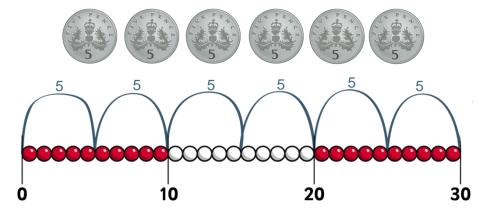
### **Doubling and halving**

Find half of even numbers up to 12, including realising that it is hard to halve an odd number



### Counting in steps ('clever' counting)

Count in 2s, 5s and 10s




Year 2

Begin to count in 3s

### **Doubling and halving**

Find half of numbers up to 40, including realising that half of an odd number gives a remainder of 1 or an answer containing a 1/2

e.g. 1/2 of 11 = 5 1/2



Begin to know half of multiples of 10 to 100 e.g. *half of 70 is 35* 



### Grouping

Begin to use visual and concrete arrays and 'sets of' objects to find the answers to questions such as 'How many towers of three can I make with twelve cubes?'

Year 1

### **Sharing**

Begin to find half of a quantity using sharing e.g. find half of 16 cubes by giving one each repeatedly to two children

### **Grouping**

Relate division to multiplication by using arrays or towers of cubes to find answers to division

Year 2

e.g. 'How many towers of five cubes can I make from twenty cubes?' as  $\_ \times 5 = 20$  and also as  $20 \div 5 = \_$ 









Relate division to 'clever' counting and hence to multiplication e.g. 'How many fives do I count to get to twenty?'

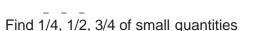
### **Sharing**


Begin to find half or a quarter of a quantity using sharing





e.g. find a quarter of 16 cubes by sorting the cubes into four piles





### **Using number facts**

Know half of even numbers to 24 Know ×2, ×5 and ×10 division facts Begin to know ×3 division facts